

## **HSBC Global Investment Funds**

# GEM DEBT TOTAL RETURN

Monthly report 31 August 2022 | Share class R1CHEUR



## Investment objective

The Fund aims to provide long term capital growth and income by investing in a portfolio of emerging markets bonds.



## Investment strategy

The Fund is actively managed. The Fund employs a Total Return strategy which has a flexible allocation across the emerging market debt universe. Through seeking multiple sources of return the strategy aims, over an investment cycle, to achieve risk-adjusted returns above those of the investment universe. However, your capital is still at risk and there is no guarantee of stable growth over time. In normal market conditions, the Fund will mostly invest its assets in investment grade bonds and non-investment grade bonds issued by governments, government-related entities, supranational entities and companies that are based in or carry out the larger part of their business in emerging markets. The Fund may invest up to 10% in onshore Chinese bonds which are issued within the People's Republic of China and traded on the China Interbank Bond Market. The Fund may invest up to 25% in convertible bonds. The Fund may also invest up to 10% of its assets in contingent convertible securities. The Fund may invest up to 10% in other funds and up to 10% in total return swaps. The Fund's primary currency exposure is to US dollars (USD). See the Prospectus for a full description of the investment objectives and derivative usage.



### Main risks

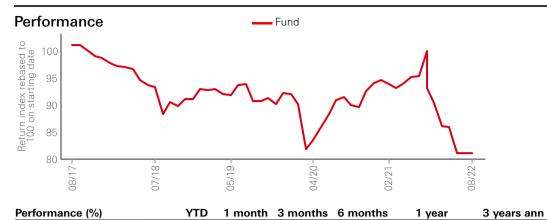
- Please remember that the value of investments, and any income received from them, can fall
  as well as rise, is not guaranteed and you may not get back the amount you invested.
- The Fund invests in bonds whose value generally falls when interest rates rise. This risk is
  typically greater the longer the maturity of a bond investment and the higher its credit quality.
  The issuers of certain bonds, could become unwilling or unable to make payments on their
  bonds and default. Bonds that are in default may become hard to sell or worthless.
- The Fund may invest in Emerging Markets, these markets are less established, and often more volatile, than developed markets and involve higher risks, particularly market, liquidity and currency risks.

## **Share Class Details**

	•
Key metrics	
NAV per Share	EUR 7.74
Performance 1 month	0.16%
Yield to maturity	9.16%
Fund facts	
UCITS V compliant	Yes
Dividend treatment	Accumulating
Dealing frequency	Daily
Valuation Time	17:00 Luxembourg
Share Class Base Currency	EUR
Domicile	Luxembourg
Inception date	1 February 2022
Fund Size	USD 191,819,241
Managers	Hugo Novaro
Fees and expenses	
Minimum Initial	USD 5,000
Investment	
Ongoing Charge Figure <sup>1</sup>	1.864%
Codes	
ISIN	LU0864957328
Bloomberg ticker	HSBGRCH LX
10ngaing Charges Figure :	a basad an aynanasa

<sup>1</sup>Ongoing Charges Figure, is based on expenses over a year. The figure includes annual management charge but not the transaction costs. Such figures may vary from time to time.

**R1CHEUR** 



R1CHEUR	 0.16	-5.45	-12.76				-18.77
		31/08/2	21-	31/08/20-	31/08/19-	31/08/18-	31/08/17-
Rolling Performance (%)		31/08/	22	31/08/21	31/08/20	31/08/19	31/08/18

3-Year Risk Measures	R1CHEUR	Reference benchmark	5-Year Risk Measures	R1CHEUR	Reference benchmark
Volatility			Volatility		
Sharpe ratio			Sharpe ratio		

		Reference	
Fixed Income Characteristics	Fund	benchmark	Relative
No. of holdings ex cash	156		
Yield to worst	8.61%		
Option Adjusted Duration	4.86		
Modified Duration to Worst	5.12		
Option Adjusted Spread Duration	2.22		
Average maturity	6.74		
Rating average	BBB+/BBB		

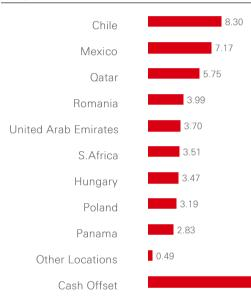
Credit rating (%)	Fund	Reference benchmark	Relative
AAA	-35.09		
AA	4.57		
A	10.72		
BBB	11.51		
ВВ	25.38		
В	13.85		
CCC	2.34		
CC	0.73		
С	0.14		
D	0.76		
NR	-13.76		
Cash	21.23		
Cash Offset	57.60		

Maturity Breakdown		Reference		
(%)	Fund	benchmark	Relative	
0-2 years	82.21			
2-5 years	-39.68			
5-10 years	27.77			
10+ years	29.70			

5 years ann Since Inception

Currency Allocation (%)	Fund	Reference benchmark	Relative
USD	85.07		
HUF	3.47		
MXN	3.46		
PLN	3.19		
ZAR	3.08		
RON	2.45		
BRL	1.55		
COP	1.38		
CLP	1.03		
PEN	0.77		
Other Currencies	-5.46		

### Geographical Allocation (%)



Fund Reference benchmark

57.60

Sector Allocation (%)	Fund	Reference benchmark	Relative
Energy	14.19		
Financial	7.44		
Basic Materials	3.92		
Utilities	3.85		
Communications	1.81		
Industrial	1.50		
Consumer Cyclical	1.28		
Government	0.21		
Consumer Non cyclical	0.12		
Other Sectors	-13.18		
Cash	21.23		
Cash Offset	57.60		

### **HSBC Global Investment Funds GEM DEBT TOTAL RETURN**

Monthly report 31 August 2022 | Share class R1CHEUR


Top 10 Holdings	Weight (%)
MEXICAN BONOS 7.500 03/06/27	3.77
REP SOUTH AFRICA 8.500 31/01/37	3.51
BRAZIL NTN-F 9.762 01/01/29	3.04
QNB FINANCE LTD 6.900 23/01/25	2.82
PANAMA 3.160 23/01/30	2.50
US TREASURY N/B 2.375 15/02/42	2.03
INDONESIA GOV'T 6.125 15/05/28	1.73
REP SOUTH AFRICA 8.250 31/03/32	1.54
GREENKO WIND 5.500 06/04/25	1.47
PETROLEOS MEXICA 3.750 16/04/26	1.44

Monthly report 31 August 2022 | Share class R1CHEUR

#### **Risk Disclosure**

- Derivatives may be used by the Fund, and these can behave unexpectedly. The pricing and volatility of many derivatives may diverge from strictly reflecting the pricing or volatility of their underlying reference(s), instrument or asset.
- Investment Leverage occurs when the economic exposure is greater than the amount invested, such as when derivatives are used. A Fund that employs leverage may experience greater gains and/or losses due to the amplification effect from a movement in the price of the reference source.
- Further information on the potential risks can be found in the Key Investor Information Document (KID) and/or the Prospectus or Offering Memorandum.

Follow us on:



#### Glossary



#### Index Disclaimer

Source ICE Data Indices, LLC ("ICE DATA"), is used with permission. ICE DATA, ITS AFFILIATES AND THEIR RESPECTIVE THIRD PARTY SUPPLIERS DISCLAIM ANY AND ALL WARRANTIES AND REPRESENTATIONS, EXPRESS AND/OR IMPLIED, INCLUDING ANY WARRANTIES OF MERCHANTABILITY OR FITNESS FOR A PARTICULAR PURPOSE OR USE, INCLUDING THE INDICES, INDEX DATA AND ANY DATA INCLUDED IN, RELATED TO, OR DERIVED THEREFROM. NEITHER ICE DATA, ITS AFFILIATES NOR THEIR RESPECTIVE THIRD PARTY SUPPLIERS SHALL BE SUBJECT TO ANY DAMAGES OR LIABILITY WITH RESPECT TO THE ADEQUACY, ACCURACY, TIMELINESS OR COMPLETENESS OF THE INDICES OR THE INDEX DATA OR ANY COMPONENT THEREOF, AND THE INDICES AND INDEX DATA AND ALL COMPONENTS THEREOF ARE PROVIDED ON AN "AS IS" BASIS AND YOUR USE IS AT YOUR OWN RISK. ICE DATA, ITS AFFILIATES AND THEIR RESPECTIVE THIRD PARTY SUPPLIERS DO NOT SPONSOR, ENDORSE, OR RECOMMEND HSBC Asset Management, OR ANY OF ITS PRODUCTS OR SERVICES.

#### Important Information

The material contained herein is for marketing purposes and is for your information only. This document is not contractually binding nor are we required to provide this to you by any legislative provision. It does not constitute legal, tax or investment advice or a recommendation to any reader of this material to buy or sell investments. You must not, therefore, rely on the content of this document when making any investment decisions.

Issued by and approved in the UK by HSBC Global Asset Management (UK) Limited which is registered in England at 8 Canada Square, London E14 5HQ. Authorised and regulated by the Financial Conduct Authority and entered on the Financial Conduct Authority register as number 122335.

Distributed by HSBC Bank plc. HSBC Bank plc, Jersey Branch is regulated by the Jersey Financial Services Commission for Banking, General Insurance Mediation, Investment and Fund Services Business. HSBC Expat is a division of HSBC Bank plc, Jersey Branch. HSBC Bank plc, Guernsey Branch is licensed by the Guernsey Financial Services Commission for Banking, Insurance and Investment Business. In the Isle of Man HSBC Bank plc is licensed by the Isle of Man Financial Services Authority. HSBC Bank plc is registered and incorporated in England and Wales with limited liability, number 14259. Registered office: 8 Canada Square, London E14 5HQ. Copyright HSBC Global Asset Management (UK) limited 2022. All Rights Reserved.

The fund is a sub-fund of HSBC Global Investment Funds, a Luxembourg domiciled SICAV. UK based investors are advised they may not be afforded some of the protections conveyed by the provisions of the Financial Services and Markets Act (2000), (the Act). The company is recognised in the UK by the Financial Conduct Authority under section 264 of the Act. The shares in the company have not been and will not be offered for sale or sold in the United States of America, its territories or possessions and all areas subject to its jurisdiction, or to United States Persons. All applications are made on the basis of the Prospectus, Key Investor Information Document (KIID), Supplementary Information Document (SID) and most recent annual and semi-annual reports, which can be obtained upon request free of charge from HSBC Global Asset Management (UK) Limited, 8 Canada Square, Canary Wharf, London E14 5HQ UK; the local distributors or from our website (see below). Investors and potential investors should read and note the risk warnings in the Prospectus, KIID and additionally, in the case of retail clients, the information contained in the supporting SID.

Source: HSBC Asset Management, data as at 31 August 2022